Adolescents' exposure to tobacco and alcohol content in YouTube music videos

Jo Cranwell¹, Rachael Murray¹, Sarah Lewis¹, Jo Leonardi-Bee¹, Martin Dockrell² & John Britton¹

UK Centre for Tobacco and Alcohol Studies, Division of Epidemiology and Public Health, University of Nottingham, Clinical Sciences Building, City Hospital, Nottingham UK^1 and Public Health England, London UK^2

ABSTRACT

Aims To quantify tobacco and alcohol content, including branding, in popular contemporary YouTube music videos; and measure adolescent exposure to such content. Design Ten-second interval content analysis of alcohol, tobacco or electronic cigarette imagery in all UK Top 40 YouTube music videos during a 12-week period in 2013/14; on-line national survey of adolescent viewing of the 32 most popular high-content videos. Setting Great Britain. Participants A total of 2068 adolescents aged 11–18 years who completed an on-line survey. Measurements Occurrence of alcohol, tobacco and electronic cigarette use, implied use, paraphernalia or branding in music videos and proportions and estimated numbers of adolescents who had watched sampled videos. Findings Alcohol imagery appeared in 45% [95% confidence interval (CI) = 33-51%] of all videos, tobacco in 22% (95% CI = 13-27%) and electronic cigarettes in 2% (95% CI = 0-4%). Alcohol branding appeared in 7% (95% CI = 2–11%) of videos, tobacco branding in 4% (95% CI = 0–7%) and electronic cigarettes in 1% (95% CI = 0-3%). The most frequently observed alcohol, tobacco and electronic cigarette brands were, respectively, Absolut Tune, Marlboro and E-Lites. At least one of the 32 most popular music videos containing alcohol or tobacco content had been seen by 81% (95% CI = 79%, 83%) of adolescents surveyed, and of these 87% (95% CI = 85%, 89%) had re-watched at least one video. The average number of videos seen was 7.1 (95% CI = 6.8, 7.4). Girls were more likely to watch and also re-watch the videos than boys, P < 0.001. Conclusions Popular YouTube music videos watched by a large number of British adolescents, particularly girls, include significant tobacco and alcohol content, including branding.

Keywords Adolescent exposure, alcohol, music videos, new media, tobacco, YouTube.

Correspondence to: Jo Cranwell, UK Centre for Tobacco and Alcohol Studies, Division of Epidemiology and Public Health, University of Nottingham, Clinical Sciences Building, City Hospital, Nottingham, NG5 1 PB, UK. E-mail: Joanne.Cranwell@nottingham.ac.uk
Submitted 11 June 2014; initial review completed 21 August 2014; final version accepted 8 December 2014

INTRODUCTION

Harmful consumption of alcohol causes a global total of 2.5 million deaths [1], and tobacco smoking 6 million deaths [2], each year. In the United Kingdom alcohol and tobacco consumption cause, respectively, 7000 [3] and 100 000 deaths [4], and together cost the UK National Health Service (NHS) at least £5.4 billion [3,5,6] annually. Preventing this morbidity and mortality is a clear public health priority. Because most smokers start smoking during adolescence [7,8], and initiating alcohol consumption at a young age is a strong risk factor for dependence in later life [9], it is crucial to identify avoidable risk factors for tobacco or alcohol use in this period of development.

There is now strong evidence that adolescent exposure to paid-for advertising and other alcohol or tobacco

media imagery in the media increase subsequent alcohol [10–15] and tobacco use [16–21]. Media exposure includes films and television programmes, in which both tobacco [22–26] and alcohol [13,26–31] imagery are common. Further, social media have provided tobacco companies with new opportunities to promote their products [32] and generate favourable attitudes towards tobacco, including intention to smoke, in young non-smokers [33]. In the 1990s and early 2000s televised music videos included significant alcohol and tobacco content [34–36]. However, music videos are now viewed predominantly via on-line channels such as YouTube, and are another potentially important source of exposure.

YouTube dominates the music video-sharing market in the United Kingdom, was the fourth most popular UK website in $2011\ [37]$, and is particularly popular among

12-17-year-olds [37]. In 2014 the site attracted more than 1 billion unique users [38], approximately five times more than in 2006 [39]. In April 2011 music videos accounted for 30% of the top 10 most viewed channels [37], and in 2007 YouTube videos were reported qualitatively to contain extensive and easily accessible tobacco imagery [40]. To quantify contemporary exposure we have therefore analysed alcohol and tobacco content in YouTube music videos of the 110 most popular songs in UK music charts during the 12-week period from 3 November to 19 January 2014. We have also used a British (GB) nationally representative on-line survey administered to 11-18-year-olds between 21 March and 1 April 2014 to measure reported viewing of 32 of the most popular videos containing either tobacco or alcohol imagery.

METHODS

Music video content

Procedure

We searched YouTube for videos of all records listed in the Official Singles Chart UK Top 40, which is used by BBC Radio 1, BBC Radio 2, MTV and Music Week, and is a joint trade association venture between the British Music Industry (BMI) and the Entertainment Retailers Association (ERA) [41]; or the Vodafone Big Top 40 music chart generated from iTunes sales and aired weekly by most major UK commercial radio stations [42], in the 12 weeks ending Sunday 3 November 2013 to Sunday 19 January 2014. Of the 130 different songs listed in the two charts during the study period, YouTube videos were available for 110 (see Supporting information, Appendix S1). Of these, 76 (69%) were uploaded to YouTube by VEVO, a digital music platform that syndicates to multiple global on-line sites; 28 (26%) directly by the artist or their record company, four (4%) by a film or TV company and two (2%) from sources such as a YouTube music group.

Data analysis

Videos were analysed using a method adapted from that described previously for television and film content [22,27] to provide semi-quantitative estimates of alcohol, tobacco and electronic cigarette (or other nicotine-containing device) content. We analysed visual and lyrical content of videos using 10-second intervals, coding each for the presence or absence of alcohol, tobacco or electronic cigarettes in the following categories:

Alcohol use: actual consumption of an alcoholic drink by any character.

Implied alcohol use: open bottles of or glasses appearing to hold alcoholic drinks, drunken behaviour or other appearance implying alcohol consumption but without actual use.

Alcohol paraphernalia: bottles, glasses or other materials associated with alcohol (for example, a shot of a bar containing alcohol bottles and glasses) without actual or implied use.

Alcohol brand appearance: clear and unambiguous alcohol branding on a product consumed or otherwise visible in the scene, or in advertisements, logos or other recognizable branded material.

Any alcohol content: occurrence of any of the above.

Tobacco use: any use of a tobacco product by any character, coded as cigarette, cigar, pipe or other (such as water pipe or chewing tobacco, inhaling/exhaling smoke).

Implied tobacco use: a smoky atmosphere, a character holding a cigarette but not seen smoking it, or any other implied but not actual tobacco use.

Tobacco paraphernalia: tobacco or tobacco-related materials, such as a cigarette or other tobacco pack, matches, lighter, ashtray, no smoking or smoking area signs, but without actual or implied use.

Tobacco brand appearance: clear and unambiguous tobacco branding, including cigarette or other tobacco packs, and branded merchandising.

Any tobacco content: the occurrence of any of the above.

Electronic cigarette content: coded as for tobacco use, implied use or brand appearance.

All coding was carried out independently by authors J. C. and R.M., and any differences resolved by discussion. Repeated appearances in the same category during any single 10-second interval were coded as a single event, and appearances in different categories as separate events, with the exception of brands, for which different brands were counted as separate events. If the same appearance, regardless of category, crossed into the next 10-second interval it was coded as a new single event. Where different categories of appearance of alcohol, tobacco or electronic cigarettes occurred simultaneously (for example, actual and implied use of alcohol) the episode was coded under the higher of the categories as ranked above. Any partial intervals at the end of a video were counted as a full 10-second interval. Content data were recorded in a Microsoft Excel 2010 spreadsheet and analysed using basic descriptive statistics procedures in the Statistical Package for the Social Sciences (IBM SPSS version 22).

Music video survey

Procedure

We included questions on viewing the 32 most popular (highest chart position) songs with tobacco or alcohol content in a national survey of adolescents carried out by YouGov PLC and the public health charity Action on Smoking and Health (ASH). In accordance with YouGov practice, people aged 16–18 years were recruited by direct e-mail invitations to a random sample of panellists from a database of individuals who had consented to be contacted, informing them of the survey and inviting them to take part. Adolescents aged 11-15 years were recruited by emailing parents or legal guardians from the YouGov database and asking them, after reading the study information, to explain the nature of the study and what was required, and request oral assent. Consenting respondents then followed a URL link to complete the on-line survey, and data from the two samples were merged and weighted to be representative of age, gender and region (11 GB government regions in total) in relation to Office for National Statistics census data. The 32 music videos were presented in randomized order for each participant within the following questions: 'Which, if any, of the following music videos have you seen?' and 'Which, if any, of the following music videos have you seen more than once?'. Respondents were asked to tick all that applied. The YouGov survey was carried out in accordance with both the MRS (Market Research Society) and the BPC (British Polling Council) codes of practice.

Data analysis

Survey data were analysed using basic descriptive statistics procedures and 95% confidence intervals (CI) were estimated in Microsoft Excel 2010.

RESULTS

Content analysis

The mean duration of videos was 241 seconds (range = 158–433 seconds), comprising a total of 26466 seconds of screen time and 2711 10-second intervals for analysis.

There were alcohol appearances 376 intervals (14% of all coding intervals) in 49 (45%) videos, and tobacco appearances in 83 intervals (3%) in 24 (22%) videos. Electronic cigarettes appeared in 21 intervals in two videos. When categorized by genre [43], the highest proportion of videos containing alcohol or tobacco were pop, hiphop/rap, dance and alternative (Table 1). Overall, 83% of videos containing tobacco also included alcohol and 41% of videos containing alcohol also included tobacco.

Alcohol

Episodes of actual alcohol use occurred in 32 intervals in 17 (16%) videos, and implied use in 232 intervals in 13

Table 1 Alcohol, tobacco or electronic cigarette content of videos by genre.

Video genre			Alcohol			Tobacco			Electronic cigarette		
	Overall frequency		Frequency (%)		Number of intervals (any alcohol)	Frequency (%)		Number of intervals (any tobacco)	Frequency (%)		Number of intervals (any electronic)
Pop	56	(51%)	22	(20%)	225	8	(7%)	24	1	(1%)	6
Electronic	4	(4%)	2	(2%)	9	3	(3%)	19	0	(0%)	0
Hip-hop/Rap	12	(11%)	7	(6%)	58	4	(4%)	8	1	(1%)	15
Dance	11	(10%)	7	(6%)	24	1	(1%)	1	0	(0%)	0
Alternative	7	(6%)	5	(5%)	27	5	(5%)	27	0	(0%)	0
House	4	(4%)	2	(2%)	18	1	(1%)	2	0	(0%)	0
R&B/Soul	1	(1%)	1	(1%)	4	1	(1%)	1	0	(0%)	0
Soundtrack	3	(3%)	1	(1%)	1	O	(0%)	0	0	(0%)	0
Charity	2	(2%)	0	(0%)	0	0	(0%)	0	0	(0%)	0
Rock	4	(4%)	1	(1%)	1	1	(1%)	1	0	(0%)	0
Singer/ songwrite	r 2	(2%)	0	(0%)	0	O	(0%)	0	0	(0%)	0
Country	1	(1%)	0	(0%)	0	0	(0%)	0	0	(0%)	0
Total	110	(100%)	49	(45%)	376	24	(22%)	83	2	(2%)	21
			(95 % CI =		=	(95% CI		=	(95% CI =		=
				33-51%)			13-27%)			0-4%)	

CI = confidence interval.

(12%) videos. Verbal references, mainly in lyrics, comprised 25% of all implied use. Episodes of alcohol paraphernalia occurred in 91 intervals in 20 (18%) videos and alcohol branding in 23 intervals in eight (7%) videos (Fig. 1).

Videos containing alcohol brands comprised 'Drunk in Love' by Beyoncé (featuring Jay Z) which mentioned in the lyrics both the cognac brand D'USSE™: 'That D'USSÉ is the sh*t if I do say so myself' and the champagne brand Armand de Brignac™: 'Boy, I'm drinking, get my brain right, Armand de Brignac, gangster wife'. Jay Z is the 'spokesperson' for the D'USSE TM brand [44,45]. Voli TM vodka featured both in the lyrics and on screen in 'Timber' by Pitbull (featuring K\$sha). Pitbull is listed on-line as the 'shareholder', 'official spokesman and ambassador' of the Voli vodka brand [46]. The Grey Goose™ vodka brand was mentioned in the lyrics of 'Royals' by Lorde: '...Grey Goose, trippin' in the bathroom'. Hennessy[™] cognac was observed on screen in the video 'Thank you' by Busta Rhymes (featuring Q-Tip, Kanye West and Lil Wayne), as was Cavoda[™] vodka in 'Show me' by Kid Ink (ft. Chris Brown). The video 'Blurred lines' by Robin Thicke (featuring T.I. and Pharrell Williams) highlighted the Remy Martin[™] cognac brand on screen. The most frequently observed alcohol brand was Absolut Tune™, which featured in four coding intervals in 'All Night' by Icona Pop. who are the 'face' of the Absolut Tune brand [47].

Tobacco

Episodes of actual tobacco use occurred in 20 intervals in 10 (9%) videos, and of implied use in 41 intervals in 10 (9%) videos. Verbal references accounted for 23% of all im-

plied use. Tobacco paraphernalia occurred in 17 intervals in 10 (9%) videos and tobacco branding in five intervals in four (4%) videos. Details of the content are given in Fig. 2.

The most frequently observed tobacco brand was Marlboro[™], which featured in three separate episodes over two videos; once in a large sign on the side of a shop in 'Alive' by Chase and Status, and twice in 'Of The Night' by Bastille, where clear branding shots of multiple Marlboro cigarette packs were featured behind a shop display counter. Camel[™] cigarette branding featured in one interval in the video 'Riptide' by Vance Joy, and Embassy[™] very briefly in 'Love Me Again' by John Newman.

Electronic cigarettes

Electronic cigarette use occurred in nine intervals in two (2%) videos, and implied use (all visual) in 10 intervals in two (2%) videos. There were no episodes of electronic cigarette paraphernalia. Electronic cigarette branding occurred in two intervals in one (1%) video, 'Hard Out There' by Lily Allen, in which packs of the E-Lites $^{\text{TM}}$ brand were held by dancers while also using them.

Survey of music video viewing

A total of 11 622 eligible participants aged 11–18 years were invited to participate in the survey and 2068 adolescents (1064 boys and 1005 girls), of whom 65% were aged less than 15 years, completed it (mean age = 14 years 7 months). Table 2 provides the main video viewing results by age and gender. Further, 529 (26%, 95% $\rm CI = 24–27\%$) and 247 (12%, 95% $\rm CI = 11–13\%$) respondents watched

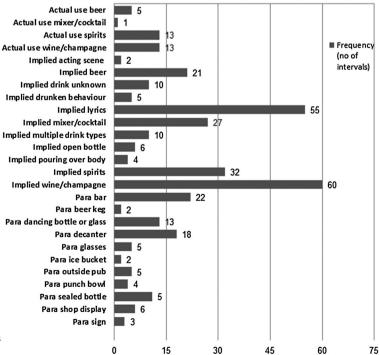
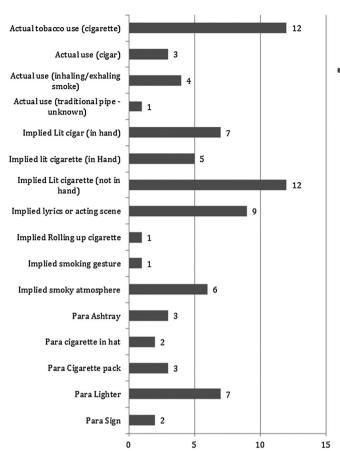


Figure I Detail of alcohol content in videos (para = paraphernalia, implied = implied use)



Frequency (number of intervals)

Figure 2 Detail of tobacco content of videos (para = paraphermalia, implied = implied use)

more than 10 and more than half of all videos, respectively. There was a significant association between gender and music video watching, suggesting that girls were more likely to watch and also re-watch the videos than boys, $\chi^2_{(1, n=2068)} = 108.74$, P < 0.001 and $\chi^2_{(1, n=1675)} = 12.27$, P < 0.001, respectively. Figure 3 shows the proportion of adolescents aged 11–18 years who had watched the 32 most popular music videos. 'Blurred Lines' was the most watched and re-watched video at 49% (95% CI = 47–51%) and 43% (95% CI = 40–45%), respectively.

DISCUSSION

This study demonstrates that both tobacco and alcohol imagery, including branding, occur frequently in the lyrical

and visual content of popular music videos and are seen by a very high proportion of young people, particularly girls. Although we were unable to measure any effect of exposure on use of tobacco or alcohol in our study, there is strong evidence that exposure to such imagery in other media increases tobacco and alcohol use. Given the high levels of exposure to YouTube content, it is therefore highly likely that exposure to this imagery has an important effect on smoking and alcohol consumption among young people.

To our knowledge, this is the first study ever to quantify music video content and measure viewing among the adolescent audience. Although our on-line survey response rate was low, it was not atypical of web-based survey responses, which are normally approximately 10% fewer than mail or telephone surveys [48]. The respondent

Table 2 Music video viewing by age and gender.

	Mean videos watched (any video)	Viewing f	igures— watched any	Mean videos re-watched	Viewing figures—re-watched any		
Age and gender	and 95% CI	n1	%	and 95% CI	n2	% n1 and 95% CI	
Boys 11–15 years $n = 647$	5.7 (5.2, 6.2)	468	72% (69%, 76%)	4.7 (4.2,5.2)	396	85% (81%, 88%)	
Boys 16–18 years $n = 416$	4.6 (4.1, 5.2)	300	72% (68%, 76%)	3.6 (3.1, 4.1)	247	82% (78%, 87%)	
Girls 11–15 years $n = 614$	8.8 (8.2, 9.4)	549	89% (87%, 92%)	6.1 (5.6, 6.7)	502	91% 89%, 94%)	
Girls 16–18 years $n = 391$	9.2 (8.5, 10)	358	92% (89%, 94%)	6.1 (5.5, 6.7)	310	87% (83%, 90%)	
Total	7.1 (6.8, 7.4)	1675	81% (79%, 83%)	5.3 (5, 5.6)	1455	87% (85%, 89%)	

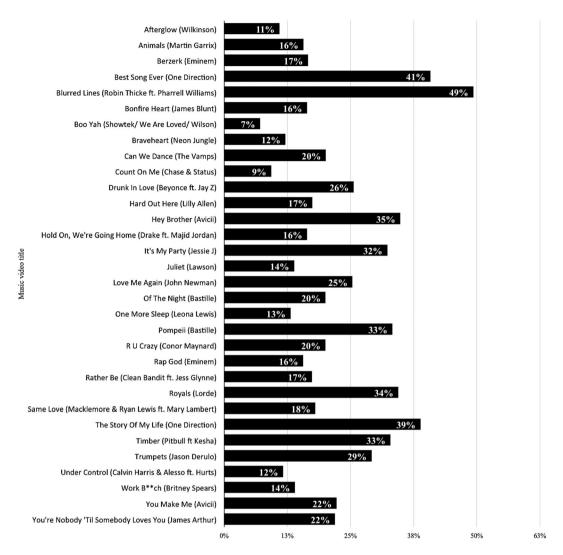


Figure 3 Proportion of adolescents aged 11–18 years who had watched the 32 most popular music videos

sample was self-selected, but the media topic was not made salient to them before starting the survey, as the questions formed only a small component of a wider survey. As there are no established methods of coding music video content, we adapted an interval coding procedure used successfully in film and television content analysis [22,27] to analyse the these short-format videos. Interval coding has been criticized when used in other settings for producing more systemic errors than alternative time sampling methods, such as momentary sampling. It is, however, a more sensitive method of measurement [49]. Further, because the direction of error points towards underestimation of change in high-rate short-duration behaviours, such as the ones typically observed in short-burst quick-scene changes in music videos, we aimed to reduce this by using a very short 10-second interval duration. Overall, therefore, while underestimation may still persist in this study, the short interval duration reduces the potential for overestimation of behavioural rates, which may be problematic in longer-duration coding intervals and which may produce less credible data.

The 2002 Tobacco Advertising and Promotion Act prohibits tobacco advertising in the United Kingdom, and defines an advertisement as anything 'whose purpose is to promote a tobacco product, or whose effect is to do so' [50]. As exposure to tobacco imagery in the media promotes smoking, the Marlboro, Camel and Embassy imagery identified in these videos constitute advertisements, and in our view are in breach of the Act. However, while all tobacco branding was presented passively in the videos, without apparent direct endorsement by the artists involved, alcohol brands were endorsed widely and actively. Many of the videos analysed were, in effect, advertisements for specific alcohol brands which were either used or mentioned in lyrics by artists with apparent financial associations with these products. Therefore, while both the tobacco and alcohol content are likely to be significant drivers of both tobacco and alcohol consumption among young people, the alcohol content is apparently intended as such. Our results also identify the nascent use of electronic cigarette imagery in music videos, which has not, to our knowledge, been reported previously.

Earlier work on music video content has reported on the presence or absence of alcohol or tobacco imagery in complete videos broadcast on television, and found that alcohol was present in 34.5% and actual consumption in 10%, and tobacco in 10% and actual tobacco use in 8%, of a sample of televised music videos broadcast during 6 weeks in 2001 [35]. In our study the level of actual use of tobacco was similar (9%), but tobacco content was more than twice as prevalent (22%), while both alcohol use and content were higher. We also found slightly higher rates of tobacco brand appearances than in the earlier study, at 4% versus 1.5% for tobacco [35]. In our study, mention of alcohol content in the lyrics was fairly consistent with that reported by Roberts et al. [28] in 1999 (23 versus 17%), with both Remy Martin and Hennessy brands featuring prominently in the present and earlier studies [28]. In contrast, however, mention of tobacco was not reported by Roberts et al., as its presence was deemed too low. Our figures for tobacco branding and alcohol content indicate that these were also more prevalent in our sample than in an analysis of television music videos shown on four American television networks in 1994 by DuRant et al. [36]. Thus, it appears that the prevalence of both tobacco and alcohol content is higher in contemporary digital on-line music videos than in equivalent media from earlier years. Product placement through commercial agreements between alcohol companies and individual artists is likely to explain at least some of the increase in alcohol content. Paid tobacco product placement is now illegal in the United Kingdom, so it is not clear whether the increase in tobacco content is commercially driven.

Since 1985, most record companies have agreed voluntarily to place parental advisory labels, for example on CD packaging, on music content that is either sexually or violently explicit or involves drug use [51]. Unlike TV and film, music videos are not classified according to age suitability and are not required to provide viewer advice on content relating to addictive substances such as tobacco or alcohol. Our finding that YouTube music videos include significant tobacco and alcohol content and that, in relation to alcohol, this is often overt brand endorsement or promotion, suggests that this policy should change. The use of celebrity endorsement of alcohol products is a particular concern, as they represent direct promotion of new branded alcohol products (including Absolut Tune, Voli Vodka and D'USSE) directly to young consumers. Although there was no direct endorsement of tobacco brands, their presence in music videos is arguably entirely unnecessary and illegal under the 2002 Act [50]. In light of consistent evidence, including longitudinal studies, that exposure to tobacco [16,18,52] and alcohol [10–13,53] promotion and advertising encourages the uptake of smoking and alcohol use in adolescents, our concern is that young people will emulate these smoking and drinking behaviours and therefore that music videos containing alcohol and tobacco content should be restricted. Tobacco and alcohol marketing opportunities should be controlled more tightly in social and user-generated media, and official music video makers and distributors should be proactive in working towards this goal.

Preventing adolescent exposure to alcohol and tobacco imagery in music videos could be achieved by applying age ratings to the music videos, which would at least provide guidance for parents about the suitability of the content for their child. Videos could also be double-edited to provide the under-18s with a 'cleaner' version of the video. YouTube's age-restricted content policy [54] should also ensure that minors are logged out or need to be logged in to view the content, and in the process are age-verified. However, there are numerous ways in which a child can still watch agerestricted content, the simplest being to lie about their age. An alternative approach might be to bring pressure on the companies producing the videos to restrict their content, either through consensus or legislation. Other possible preventive measures might include equipping young people with the media literacy skills to promote critical thinking about, and comprehension of, the messages that are being portrayed in these types of media so that they can evaluate them in relation to their own lives, communities and culture.

Declaration of interests

None.

Acknowledgements

The authors would like to thank Dr Ailsa Lyons of Cambridgeshire County Council, UK, for providing advice on the interval coding system on which this research was based. This study was supported by the UK Centre for Tobacco and Alcohol Studies, with core funding from the British Heart Foundation, Cancer Research UK, Economic and Social Research Council, Medical Research Council and the Department of Health under the auspices of the UK Clinical Research Collaboration. Action on Smoking and Health (ASH) directly funded the music video survey questions. The funders had no role in study design, data collection and analysis, decision to publish or preparation of the manuscript.

References

World Health Organisation (WHO). Alcohol fact sheet. 2011.
 Available at: http://www.who.int/mediacentre/factsheets/

- fs349/en/ (accessed 3 March 2014) (Archived at http://www.webcitation.org/6TJoqmooO on 15 Oct 2014).
- World Health Organisation (WHO). Tobacco fact sheet 339. 2013. Available at: http://www.who.int/mediacentre/factsheets/fs339/en/ (accessed 3 March 2014) (Archived at http://www.webcitation.org/6TStxP9aC on 20 Oct 2014).
- Department of Health. Public Health Responsibility Deal. 2013. Available at: https://responsibilitydeal.dh.gov.uk/wp-content/uploads/2013/02/Generic-RD-Flyer-Final.pdf (accessed 5 March 2014) (Archived at http://www.webcitation.org/6UN1eo01c on 26 November 2014).
- Peto R., Lopez A., Boreham J., Thun M. Mortality from smoking in developed countries 1950–2000. United Kingdom 1950–2007. 2007. Available at: http://www.ctsu.ox.ac.uk/ research/mega-studies/mortality-from-smoking-in-developedcountries-1950-2010/mortality-from-smoking-in-developedcountries-1950-2010 (accessed 13 January 2015) (Archived at http://www.webcitation.org/6VY0hCqTq on 13th January 2015).
- Callum C., Boyle S., Sandford A. Estimating the cost of smoking to the NHS in England and the impact of declining prevalence. *Health Econ Policy Law* 2010; 6: 489.
- Parker R. The cost of alcohol harm to the NHS in England. 2008. Available at: http://www.dh.gov.uk/en/Consultations/ Liveconsultations/DH_086412?IdcService=GET_FILE&dID= 169373&Rendition=Web (accessed 20 May 2014) (Archived at http://www.webcitation.org/6TVnaHSwf on 22 October 2014).
- Elders M. J., Perry C. L., Eriksen M. P., Giovino G. A. The report of the Surgeon General: preventing tobacco use among young people. Am J Public Health 1994; 84: 543–7.
- US Department of Health and Human Services. Preventing Tobacco Use Among Youth and Young Adults: A Report of the Surgeon General. 2012. Available at: http://www. surgeongeneral.gov/library/reports/preventing-youth-tobacco-use/full-report.pdf (accessed 2 May 2014) (Archived at http://www.webcitation.org/6TSuAOsPv on 20 Oct 2014).
- Bonomo Y. A., Bowes G., Coffey C., Carlin J. B., Patton G. C. Teenage drinking and the onset of alcohol dependence: a cohort study over 7 years. Addiction 2004; 99: 1520–8.
- Anderson P., De Bruijn A., Angus K., Gordon R., Hastings G. Impact of alcohol advertising and media exposure on adolescent alcohol use: a systematic review of longitudinal studies. *Alcohol Alcohol* 2009; 44: 229–43.
- Smith L. A., Foxcroft D. R. The effect of alcohol advertising, marketing and portrayal on drinking behaviour in young people: systematic review of prospective cohort studies. *BMC Public Health* 2009; 9: 51.
- Collins R. L., Ellickson P. L., Mccaffrey D., Hambarsoomians K. Early adolescent exposure to alcohol advertising and its relationship to underage drinking. *J Adolesc Health* 2007; 40: 527–34.
- Sargent J. D., Wills T. A., Stoolmiller M., Gibson J., Gibbons F. X. Alcohol use in motion pictures and its relation with early-onset teen drinking. J Stud Alcohol Drugs 2006; 67: 54. Available at: http://www.ncbi.nlm.nih.gov/pubmed/16536129 (accessed 6 March 2014) (Archived at http://www.webcitation.org/6TSuBCujG on 20 October 2014).
- Hanewinkel R., Sargent J. D., Hunt K., Sweeting H., Engels R. C., Scholte R. H. et al. Portrayal of alcohol consumption in movies and drinking initiation in low-risk adolescents. *Pediatrics* 2014; 133: 973–82.
- Hanewinkel R., Sargent J. D., Poelen E. A., Scholte R., Florek E., Sweeting H. et al. Alcohol consumption in movies and

- adolescent binge drinking in 6 European countries. *Pediatrics* 2012: **129**: 709–20.
- Charlesworth A., Glantz S. A. Smoking in the movies increases adolescent smoking: a review. *Pediatrics* 2005; 116: 1516–28.
- 17. Lovato C., Watts A., Stead L. F. Impact of tobacco advertising and promotion on increasing adolescent smoking behaviours. *Cochrane Database Syst Rev* 2011; **10**. doi: 10.1002/14651858.CD003439.pub2.
- 18. National Cancer Institute. The role of the media in promoting and reducing tobacco use. Tobacco Control Monograph Bethesda, 2008. Available at: http://cancercontrol.cancer.gov/BRP/tcrb/monographs/19/m19_complete.pdf (accessed 6 March 2014) (Archived at http://www.webcitation.org/6TSuCWhCg on 20 October 2014).
- Morgenstern M., Poelen E. A. P., Scholte R., Karlsdottir S., Jonsson S. H., Mathis F. et al. Smoking in movies and adolescent smoking: cross-cultural study in six European countries. *Thorax* 2011. doi: 10.1136/thoraxjnl-2011-200489.
- Morgenstern M., Sargent J. D., Engels R. C., Scholte R. H., Florek E., Hunt K. et al. Smoking in movies and adolescent smoking initiation: longitudinal study in six European countries. Am J Prev Med 2013; 44: 339–44.
- Morgenstern M., Sargent J. D., Sweeting H., Faggiano F., Mathis F., Hanewinkel R. et al. Favourite alcohol advertisements and binge drinking among adolescents: a crosscultural cohort study. Addiction 2014.
- Lyons A., Mcneill A., Chen Y., Britton J. Tobacco and tobacco branding in films most popular in the UK from 1989 to 2008. *Thorax* 2010; 65: 417–22.
- 23. Mekemson C., Glik D., Titus K., Myerson A., Shaivitz A., Ang A. *et al.* Tobacco use in popular movies during the past decade. *Tob Control* 2004; 13: 400–2.
- Hazan A. R., Lipton H. L., Glantz S. A. Popular films do not reflect current tobacco use. Am J Public Health 1994; 84: 998–1000.
- Dalton M. A., Tickle J. J., Sargent J. D., Beach M. L., Ahrens M. B., Heatherton T. F. et al. The incidence and context of tobacco use in popular movies from 1988 to 1997. Prev Med 2002; 34: 516–23.
- Everett S. A., Schnuth R. L., Tribble J. L. Tobacco and alcohol use in topgrossing American films. *J Commun Health* 1998; 23: 317–24.
- Lyons A., Mcneill A., Gilmore I., Britton J. Alcohol imagery and branding, and age classification of films popular in the UK. *Int J Epidemiol* 2011; 40: 1411–9.
- Roberts D. F., Henriksen L., Christenson P. G. Substance Use in Popular Movies and Music. Office of National Drug Control & The Department of Health and Human Services 1999. Available at: https://www.ncjrs.gov/pdffiles1/Digitization/176359 NCJRS.pdf (accessed 26 November 2014) (Archived at http://www.webcitation.org/6UN44aUYg on 26 November 2014).
- Dal Cin S., Worth K. A., Dalton M. A., Sargent J. D. Youth exposure to alcohol use and brand appearances in popular contemporary movies. *Addiction* 2008; 103: 1925–32.
- Goldstein A. O., Sobel R. A., Newman G. R. Tobacco and alcohol use in G-rated children's animated films. *JAMA* 1999;
 281: 1131–6.
- Thompson K. M., Yokota F. Depiction of alcohol, tobacco, and other substances in G-rated animated feature films. *Pediatrics* 2001; 107: 1369–74.
- 32. Freeman B. New media and tobacco control. *Tob Control* 2012; 21: 139–44.

- Cavazos-Rehg P. A., Krauss M. J., Spitznagel E. L., Grucza R. A., Bierut L. J. The hazards of new media: youth's exposure to tobacco ads/promotions. *Nicotine Tob Res* 2014; 16: 437–44.
- Robinson T. N., Chen H. L., Killen J. D. Television and music video exposure and risk of adolescent alcohol use. *Pediatrics* 1998; 102: e54–e54. Available at: http://pediatrics. aappublications.org/content/102/5/e54.full (accessed 5 February 2014) (Archived at http://www.webcitation.org/6TSuJ9fU8 on 20 October 2014).
- Gruber E. L., Thau H. M., Hill D. L., Fisher D. A., Grube J. W. Alcohol, tobacco and illicit substances in music videos: a content analysis of prevalence and genre. *J Adolesc Health* 2005; 37: 81–3.
- DuRant R. H., Rome E. S., Rich M., Allred E., Emans S. J., Woods E. R. et al. Tobacco and alcohol use behaviors portrayed in music videos: a content analysis. Am J Public Health 1997; 87: 1131–5.
- Ofcom. Communications market report: UK. 2011. Available at: http://stakeholders.ofcom.org.uk/binaries/research/cmr/ cmr11/UK_CMR_2011_FINAL.pdf (accessed 6 March 2014) (Archived at http://www.webcitation.org/ 6TSuKwmIT on 20 October 2014).
- 38. YouTube (company website). Statistics: Viewship. Available at: https://www.youtube.com/yt/press/en-GB/statistics.html (accessed 24 March 2014) (Archived at http://www.webcitation.org/6TSuNtzwR on 20 October 2014).
- Nielsen//NetRatings. YouTube U.S web traffic grows 75percent week over week, according to Nielsen//NetRatings. 2006. Available at: http://www.nielsen-online.com/pr/pr_060721_2.pdf (accessed 16 March 2014) (Archived at http://www.webcitation.org/6TSuPq6tG on 20 October 2014).
- Freeman B., Chapman S. Is 'YouTube' telling or selling you something? Tobacco content on the YouTube video-sharing website. *Tob Control* 2007; 16: 207–10.
- Official Charts Company (company website). The top 40 singles chart. Available at: http://www.officialcharts.com/theofficialchartscompany/ (accessed 16 December 2013) (Archived at http://www.webcitation.org/6TSuSZ3Ts on 20 October 2014).
- 42. Vodafone Big Top 40 (company website). How does the chart work? Available at: http://www.bigtop40.com/help/download-chart/ (accessed 12 December 2013) (Archived at http://www.webcitation.org/6TUDexNSc on 22 October 2014).
- 43. iTunes (company website). iTunes charts. Available at: http://www.apple.com/itunes/charts/songs/ (accessed 12 December 2013) (Archived at http://www.webcitation.org/6VY1js5wK on 13th Jan 2015).
- 44. Forbes (news and entertainment section). Why Jay-Z is making more than Justin Timberlake on their summer tour. 2013. Available at: http://www.forbes.com/sites/zackomalleygreen burg/2013/03/27/inside-jay-zs-latest-summer-score/ (accessed)

- 15 April 2014) (Archived at http://www.webcitation.org/6TSuZP3bh on 20 October 2014).
- Cognac Expert [on-line blog]. Jay-Z launches new D'Ussé Cognac for Bacardi. 2012. Available at: http://blog.cognac-expert.com/jay-z-dusse-cognac-bacardi/ (accessed 16 March 2014) (Archived at http://www.webcitation.org/6TUE112eR on 22 October 2014).
- Pitbull (2014) Pitbull (official facebook page). Pitbull Voli Vodka. 2014. Available at: https://www.facebook.com/ PitBullVoliVodka (accessed 2 April 2014) (Archived at http:// www.webcitation.org/6TUEpnIK2 on 22 October 2014).
- 47. Absolut (company website, products section). Absolut Tune. 2014. Available at: http://www.absolut.com/uk/products/ absolut-tune/ (accessed 28 March 2014) (Archived at http:// www.webcitation.org/6TUErDugt on 22 October 2014).
- 48. Sheehan K. B. E-mail survey response rates: a review. *J Comput Mediated Commun* 2001; 6: 0–0.
- Harrop A., Daniels M. Methods of time sampling: a reappraisal of momentary time sampling and partial interval recording. J Appl Behav Anal 1986; 19: 73–7.
- Tobacco Advertising and Promotion Act 2002. The national archives. Available at: http://www.legislation.gov.uk/ukpga/2002/36/contents (accessed 28 April 2014) (Archived at http://www.webcitation.org/6TUEuEq5Q on 22 October 2014).
- 51. Committee on commerce, science, and transportation, United States Senate. Contents of music and the lyrics of records: 1985. http://www.joesapt.net/superlink/shrg99-529/ (accessed 29 Feb 2014). Archived at http://www. webcitation.org/6TVnjM4Oz on 22 Oct 2014.
- 52. Lovato C., Linn G., Stead L., Best A. Impact of tobacco advertising and promotion on increasing adolescent smoking behaviours. *Cochrane Database Syst Rev* 2003; 4. Available at: http:// onlinelibrary.wiley.com/doi/10.1002/14651858.CD003439/ pdf/standard (accessed 3 February 2014) (Archived at http:// www.webcitation.org/6TUEICEs9 on 22 October 2014).
- Henriksen L., Feighery E. C., Schleicher N. C., Fortmann S. P. Receptivity to alcohol marketing predicts initiation of alcohol use. *J Adolesc Health* 2008; 42: 28–35.
- YouTube. Age-restricted content. Available at: https://support. google.com/youtube/answer/2802167?hl=en-GB (accessed 15 October 2014) (Archived at http://www.webcitation.org/ 6TSunDaGE on 20 October 2014).

Supporting Information

Additional supporting information may be found in the online version of this article at the publisher's web-site

Appendix S1: Artists and music videos included in the analysis.